

# SPAIN Weekly snapshot - Week 8 (19 - 25 Feb 2024)

The charts below are based on figures from the Ministry of Interior and UNHCR estimates. All figures are provisional and subject to change

Refugees & migrants: sea and land arrivals in week 81



### **Arrivals in Spain**

14,050 Arrivals as of 25 Feb 2024<sup>2</sup> +367% Dif. 2023

**13,976**Sea Arrivals<sup>2</sup>
Dif. 2023: +379%

**74 Land Arrivals**Dif. 2023: -16%

464
Arrivals Week 81
Dif. last week: -42%
Dif. 2023: -1%

#### **■ Western Mediterranean**

1,940 Arrivals as of 25 Feb 2024<sup>2</sup>

**1,866**Sea Arrivals<sup>2</sup>

Dif. 2023: +59%

Dif. 2023

74
Land Arrivals<sup>2</sup>
Dif. 2023: -16%

215
Arrivals Week 81
Dif. last week: -7%
Dif 2023: +52%

3,728

1,293

# Northwest African maritime (Canary Islands)

NW African maritime (Canary Islands)

4,814

Dec-23

7,270

886

Jan-24

**12,110**Arrivals as of 25 Feb 2024<sup>2</sup>

Arrivals in Spain by route during the last six months<sup>2</sup>

4,730

1,472

Nov-23

+595% Dif. 2023

**12,110**Sea Arrivals<sup>2</sup>
Dif. 2023: +595%

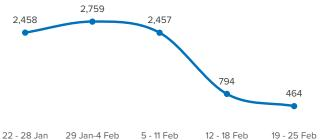
249
Arrivals Week 8<sup>1</sup>
Dif. last week: -56%
Dif. 2023: -24%

4,840

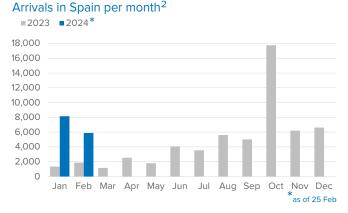
1,054

Feb-24\*
as of 25 Feb

#### Arrivals in Spain during the last five weeks<sup>1</sup>



## - 28 Jan 29 Jan-4 Feb 5 - 11 Feb 12 - 18 Feb 19 - 25 Feb Sep-23 Oct-23

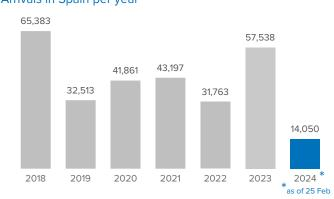


### Arrivals in Spain per year<sup>2</sup>

2,168

-Western Med.

15.581



#### UNHCR / 29 Feb 2024