

SPAIN Weekly snapshot - Week 5 (29 Jan - 4 Feb 2024)

The charts below are based on figures from the Ministry of Interior and UNHCR estimates. All figures are provisional and subject to change

Refugees & migrants: sea and land arrivals in week 51



Arrivals in Spain

9,805 Arrivals as of 4 Feb 20242

Dif. 2023

9,771 Sea Arrivals² Dif. 2023: +531% Land Arrivals²

Dif. 2023: -32%

2,759 Arrivals Week 51 Dif. last week: +12% Dif 2023: +595%

Western Mediterranean

1.009 Arrivals as of 4 Feb 2024²

+20% Dif. 2023

975 Sea Arrivals² Dif. 2023: +24%

Land Arrivals² Dif. 2023: -32%

Arrivals Week 51 Dif. last week: -27% Dif 2023: +48%

Northwest African maritime (Canary Islands)

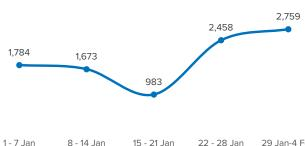
8,796 Arrivals as of 4 Feb 2024²

+1,057% Dif. 2023

> 8,796 Sea Arrivals² Dif. 2023: +1.057%

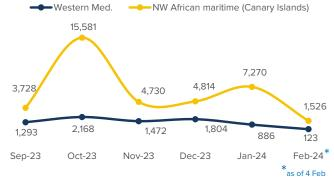
Dif. last week: +18% Dif 2023: +942%

Arrivals in Spain during the last five weeks¹

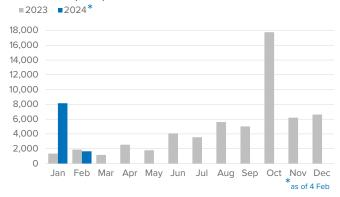


8 - 14 Jan 29 Jan-4 Feb

Arrivals in Spain by route during the last six months²







Arrivals in Spain per year²

