

KEY FIGURES

Enrollment figures for Cash for Protection which started 24-April-2023.

10943 **Total Families**

24090 **Total Individuals**

88% Women and Children

14% Older Adults (60+)

Main nationalities

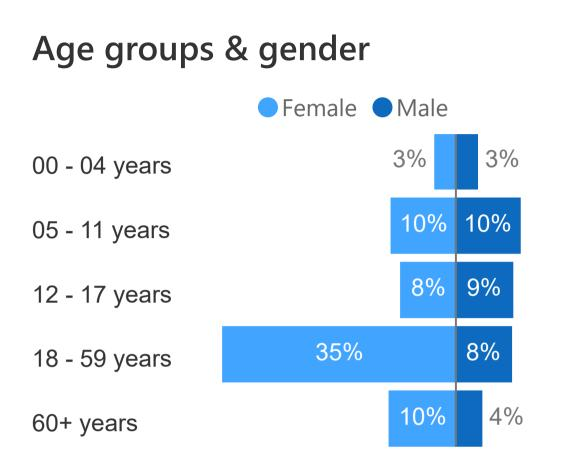
Ukraine	23973
Russian Federation	52
Afghanistan	12
Uzbekistan	8

Total figures, including 2022

24371 **Cumulative Families**

45663 **Cumulative Individuals**

DEMOGRAPHIC PROFILE



Currently attending school [Age 5-17] No Yes

95%

Main specific needs

Single parent	46.98%	Main occupations	
		Labourers in Mining, Construction, Manufa	cturing and Tr26.01%
Serious medical condition	28.92%	Assemblers	23.49%
Woman at risk	19.65%	Homemaker	19.30%
Disability	16.91%	Cleaners and Helpers	17.92%
Unaccompanied or separated child	3.75%	Food Preparation Assistants	13.27%

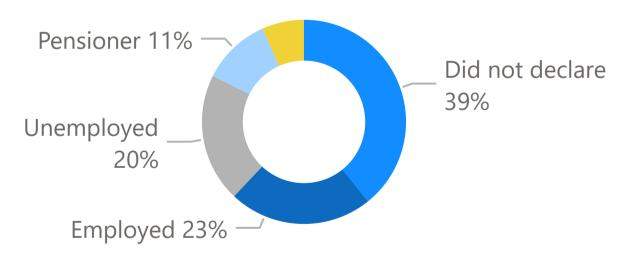
REGISTRATION DATA SLOVAKIA | As of 31 December 2023

EDUCATION & EMPLOYMENT

Education level [Adults]

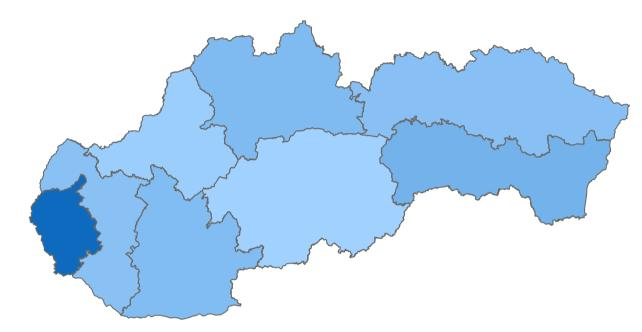
University level	54.61%
Technical or vocational	22.72%
Primary/Secondary	21.61%
Post university level	0.78%
No education	0.22%
Informal education	0.03%

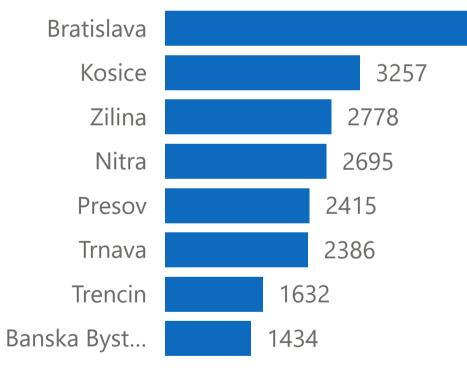
Current occupation [Adults]



GEOGRAPHICAL DISTRIBUTION

Individuals by Region





Average income by assistance

Not being assisted

Being assisted

Pending - Waiting for MoLSAF feedback









