

# SPAIN Weekly snapshot - Week 51 (18 - 24 Dec 2023)

The charts below are based on figures from the Ministry of Interior and UNHCR estimates. All figures are provisional and subject to change

Refugees & migrants: sea and land arrivals in week 511



### **Arrivals in Spain**

**54,653** Arrivals as of 24 Dec 2023<sup>2</sup>

+**75**%
Dif. 2022

**54,187 Sea Arrivals**<sup>2</sup>
Dif. 2022: +84%

**466**Land Arrivals<sup>2</sup>
Dif. 2022: -75%

1,084
Arrivals Week 51
Dif. last week: -1%
Dif. 2022: +138%

### **■ Western Mediterranean**

16,324 Arrivals as of 24 Dec 2023<sup>2</sup>

15,858 Sea Arrivals<sup>2</sup> Dif. 2022: +14%

Dif. 2022

**466**Land Arrivals<sup>2</sup>
Dif. 2022: -75%

Arrivals Week 51<sup>1</sup>
Dif. last week: -42%
Dif. 2022: -30%

# Northwest African maritime (Canary Islands)

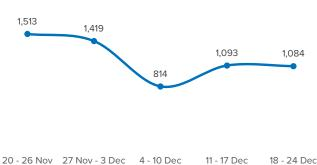
38,329 Arrivals as of 24 Dec 2023<sup>2</sup> +146% Dif. 2022

**38,329 Sea Arrivals**<sup>2</sup>
Dif. 2022: +146%

843
Arrivals Week 51¹
Dif. last week: +25%

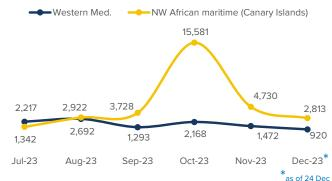
Dif 2022: +656%

#### Arrivals in Spain during the last five weeks<sup>1</sup>

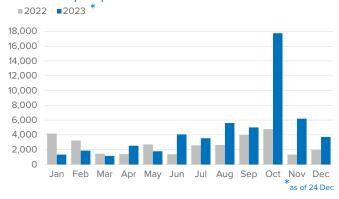


20 20 101 27 101 0 200 1 10 200 11 17 200 10 2 1 200

## Arrivals in Spain by route during the last six months<sup>2</sup>



#### Arrivals in Spain per month<sup>2</sup>



#### Arrivals in Spain per year<sup>2</sup>

