

# ITALY WEEKLY SNAPSHOT (30 OCT - 05 NOV 2023)

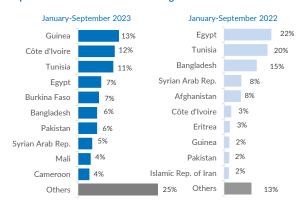
Sea arrivals 144,675

year-to-date arrivals 1,230 month-to-date arrivals 87,698 +65% year-to-date arrivals in 2022

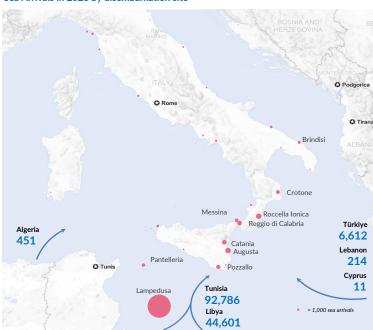
2,416 -49%

month-to-date arrivals in 2022


#### Top 10 most common countries of origin



## Sea Arrivals in 2023 by disembarkation site

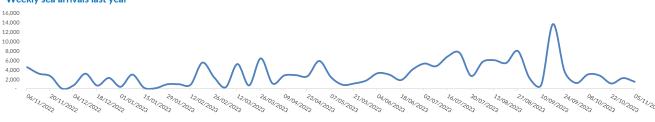


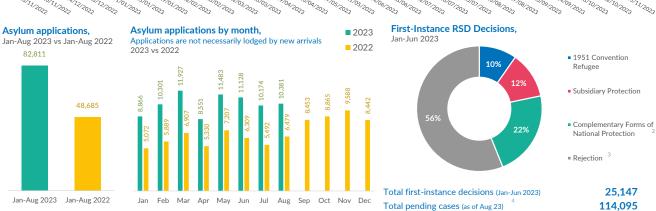
# Daily sea arrivals last week (30 Oct - 05 Nov 2023)



### Sea arrivals by gender and age, Jan-Sep 2023







- The charts above are based on figures from the Italian Ministry of Interior and UNHCR estimates. All figures are provisional and subject to change. Please note that, in addition to sea arrivals, Italy also receives Inel chairs above are based on Ignites from the Indian Philistry of Interior and OFFICE estimates. An Ignites are provided by the Italian Ministry of Interior.

  [Land arrivals and air arrivals. The present document focuses on sea arrivals only, as per official figures provided by the Italian Ministry of Interior.

  [Complementary forms of national protection' include decisions granting authorization to stay for humanitarian reasons under national law to persons who are not eligible for international protection, but nonetheless at riskof violation of articles 3 and 8 of the ECHR in case of return
- Rejection' includes all cases closed, including decisions not taken on the merits, such as inadmissibility decisions and no-shows Source: Ministry of Interior. This includes pending cases at first and second instance.