



Gender-Based Violence



Overview

The Protection Cluster - together with its Child Protection (CP), Gender-based Violence (GBV), Mine Action (MA) AoRs and Housing, Land and Property (HLP) Working Group - is working to prevent and mitigate protection risks and their harmful consequences caused by conflict, severe drought and food insecurity. The Cluster's 2022 PiN and target numbers are doubled in comparison with the 2021 ones, and more people have been reached by protection actors in the first six months of 2022 than in the entire past year. That said, only 24% of the Cluster's target has been reached, and some areas are significantly underserved. The Cluster continues to work with its partners and community-based structures to identify the most vulnerable ones and address their needs.

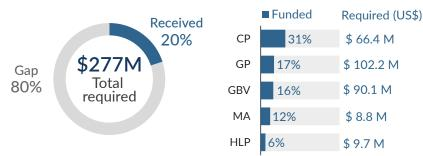
| People in need 21.7 M | | | People Targeted 7.9 M | | |
|-----------------------|-------------------|--------------------|--------------------------|-----------------------|--|
| Sub Sector | People in need | People Targeted | Targeted Reached | % Targeted reached | |
| CP | 6.1M | 1.6M | 0.5M | 31% | |
| GBV | 5.8M | 2.2M | 0.5M | 22% | |
| GP | 8.8M | 3.7M | 0.9M | 24% | |
| HLP | 111.2K | 77.2K | 9.4K | 12% | |
| MA | 0.9M | 0.4M | 4.8K | 1% | |

Trend beneficiaries reached

In thousands



Funding



Beneficiaries Reached 1.86 M (24% of the cluster's target)

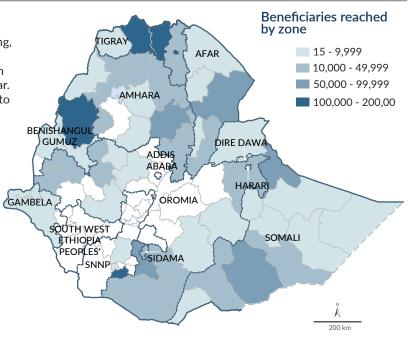
| | Boys 21% Girls 25% | |
|----------------------|-------------------------------------|-----|
| Type of Beneficiarie | es Total | % |
| IDPs | 1,227,529 | 66% |
| Host communities | 353,924 | 19% |
| IDP Returnees | 280,046 | 15% |
| Service providers | 3,834 | <1% |
| Total | 1,865,333 | |

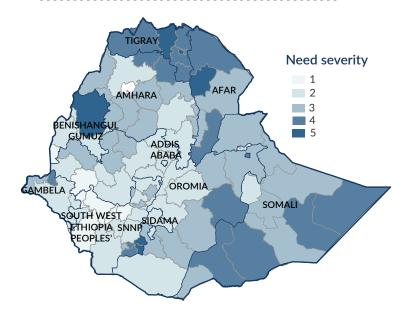
Service providers: Government officials and other duty bearers, community representatives and humanitarian staff trained in protection issues

Persons with disability reached 23,843 Ĝ

of Active **Organizations**

| 110 | | |
|-------------------|-----|-----|
| | # | % |
| Government | 4 | 4% |
| National NGO | 41 | 37% |
| International NGO | 56 | 51% |
| UN-Agency | 9 | 8% |
| Total | 110 | |





The boundaries and names shown and the designations used on the map do not imply official endorsement or acceptance by the United Nations

Update Date: 12 August 2022

Sources: AoRs, Protection cluster 5W, Service mapping, FTS, HNO, HRP Ethiopia 2022

Feedback: simone@unhcr.org, alon.margalit@drc.ngo, mekuria@unhcr.org