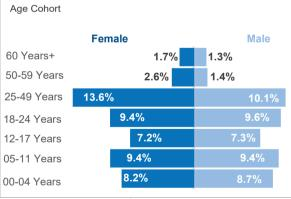



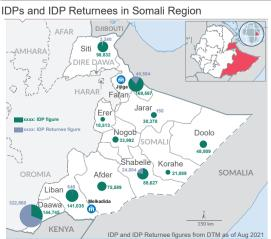
Refugee in Jijiga Sub-Office and Internally Displaced Persons in Somali Region

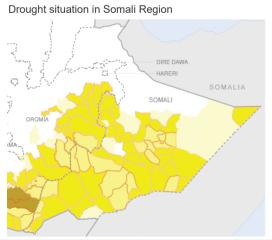
As of 31 March 2022 **Refugee Figures** 42,282 Indivuduals 7,371 Households Ayisha **Country of Origin** Somalia: 42,271 (99.974%) Yemen: 5 (0.012%) Others: 6 (0.014%) Harawo SOMALIA 12,686 Dembel 30.0% Shinile Harawo Dambel Aw-barre Teferiber Shinile **Sheder** Sheder Dire Dawa Wajale Tuliguled DIRE DAWA **OROMIA** Haroreys 12.895 M UNHCR Sub-Office 30.5% Jijiga 🍈 UNHCR Field Unit Haroreys Harar Jijiga Refugee Camp HARAF Fafan Regional Capital Gursum (SM) SOMALI O Zonal Capital 🛕 Kebribeyah 🛚 16,701 Wereda Capital 39.5% International boundary line Shabeelev Admin 1 (Region) boundary Kebribeyah Harshin Admin 2 (Zone) boundary Mulla Kebribeyah Admin 3 (Woreda) boundary 30 km Harshin Daror











IDP figures 871,176 Indivuduals 142,671 Households

IDP returnee figures 392,286 Individuals 53,843 Households

Ethiopia is experiencing a prolonged drought after three consecutive failed rainy seasons since late 2020. The most severely impacted regions are the lowland areas of southern and eastern Oromia and Somali regions.

In addition, significant new internal displacement is ongoing notably in the Somali region of over 40,000 newly displaced households